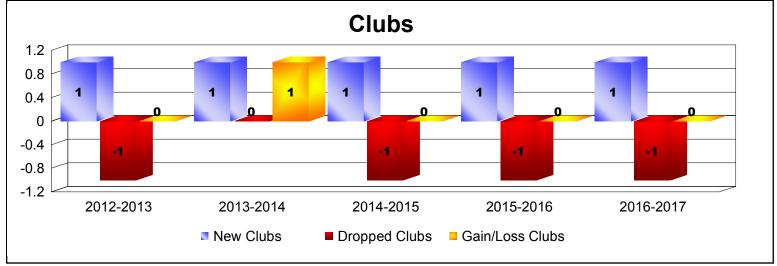
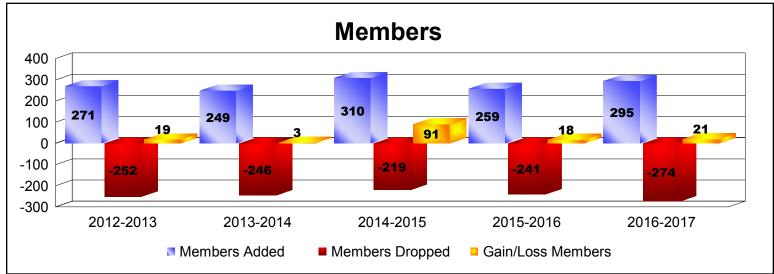
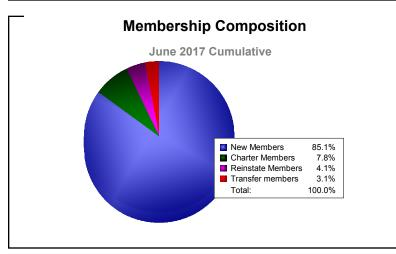
District 4 A2

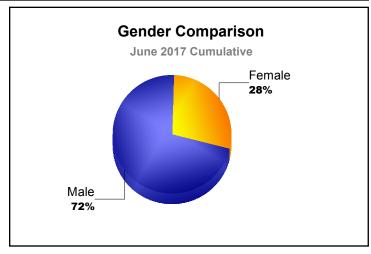
As of June 2017 Cumulative

Year	New Clubs	Dropped Clubs	Gain/ Loss Clubs	New Members	Charter Members	Reinstate Members	Transfer Members	Total Member Added	Total Members Dropped	Gain/ Loss Members
2012-2013	1	-1	0	223	25	7	16	271	-252	19
2013-2014	1	0	1	182	45	13	9	249	-246	3
2014-2015	1	-1	0	263	23	10	14	310	-219	91
2015-2016	1	-1	0	217	24	9	9	259	-241	18
2016-2017	1	-1	0	251	23	12	9	295	-274	21
Average	1	-1	0	227	28	10	11	277	-246	30









MBR0065 Page 1 of 1 7/21/2017 12:48:09PM